

Installation Guidelines

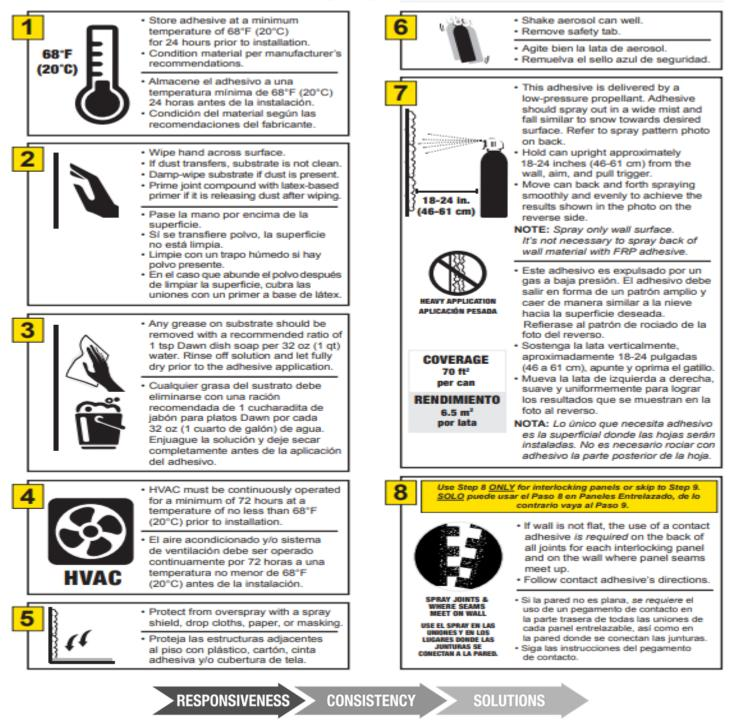
Spray-Lock FRP Adhesive

Spray-Lock FRP Adhesive Installation Guidelines

Uses & Applications: Spray-Lock Adhesives are ideal for vertical installations of the following materials.

- FRP
- NRP
- Plastic & Composite Wall Panels
- LVT on Walls

- HDPE
- Carpet Tile on Walls
- Recycled Rubber
- Approved Sheet Vinyl

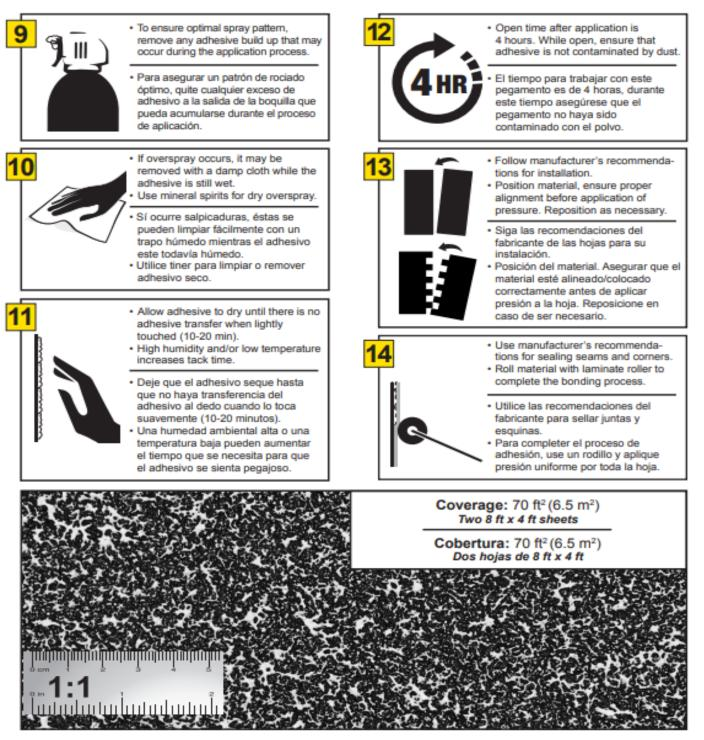


NUDO® • 1500 Taylor Avenue Springfield, Illinois 62703 • 800-826-4132




Installation Guidelines

Spray-Lock FRP Adhesive



CAUTION: CONTENTS UNDER PRESSURE. Do not puncture or incinerate conta iner. Do not expose to heat or store at temperatures above 120°F (48°C). Avoid contact with eyes and pro contact with skin. Use with adequate ventilation. Do not take internally. FIRST AID: In case of contact with eyes, flush thoroughly with water. If irritation persists, get medical attention. For skin contact, wash with soap and water. If ingested, do not induce vomiting; seek medical attention immediately. KEEP OUT OF REACH OF CHILDREN.







NUDO® • 1500 Taylor Avenue Springfield, Illinois 62703 • 800-826-4132